

CHI Learning & Development (CHILD) System

Project Title

Implementing a Standardize Workflow on High Risk Specimen Collection in Isolation Ward

Project Lead and Members

Project lead: Hema Malini

Project members: Chen Shee Hui, Chua Minyi, Fan Jingjing, Mallu Janaki, Sharleen

Lam Hui Min, Hema Malini

Organisation(s) Involved

Ng Teng Fong General Hospital

Healthcare Family Group(s) Involved in this Project

Nursing

Applicable Specialty or Discipline

Isolation Ward

Project Period

Start date: May 2020

Completed date: Dec 2020

Aims

The isolation ward intends to reduce the number of incident pertaining to high risk-specimen collection among HCWs by 80% from May 2020 to December 2020.

Background

See poster appended/ below



CHI Learning & Development (CHILD) System

Methods

See poster appended/below

Results

See poster appended/below

Lessons Learnt

A standardize workflow that is communicated to all HCWs can minimize the risk of infection control breaches as everyone is aligned to it.

Conclusion

See poster appended/below

Project Category

Care & Process Redesign, Quality Improvement, Clinical Practice Improvement

Keywords

Standardize Workflow, High Risk Specimen Collection

Name and Email of Project Contact Person(s)

Name: Hema Malini

Email: Hema_Malini@nuhs.edu.sg

IMPLEMENTING A STANDARDIZE WORKFLOW ON HIGH RISK SPECIMEN COLLECTION IN ISOLATION WARD

MEMBERS: SSN CHEN SHEE HUI, SSN CHUA MINYI, SSN FAN JINGJING, SSN MALLU JANAKI, SSN SHARLEEN LAM HUI MIN

FACILITATOR: NC HEMA MALINI

Define Problem, Set Aim

Opportunity for Improvement

Isolation ward was converted into a full-fledged pandemic ward for COVID-19 since March 2020. Between March 2020 to May 2020, there were a total 6 cases of infection control breaches related to collection of high risk specimens amongst healthcare workers (HCWs - doctors and nurses) in isolation ward.

This can lead to the following:

- 1. Delayed in patient's diagnosis
- 2. Unnecessary discomfort to patient due to the need of specimen recollection
- 3. Increase risk of disease transmission due to improper handling of specimen

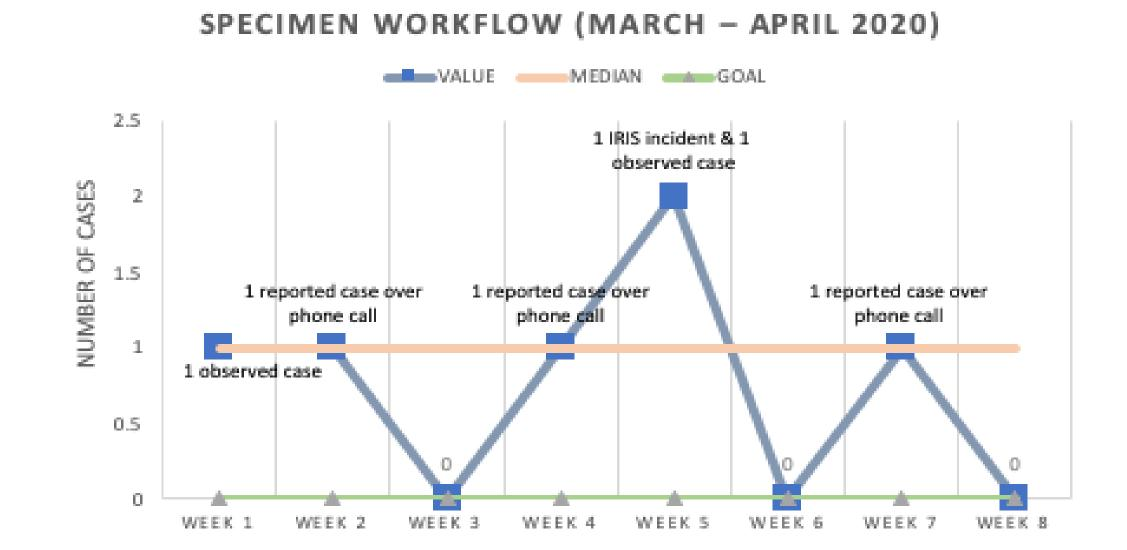
<u>Aim</u>

The isolation ward intends to reduce the number of incident pertaining to high risk-specimen collection among HCWs by 80% from May 2020 to December 2020.

Establish Measures

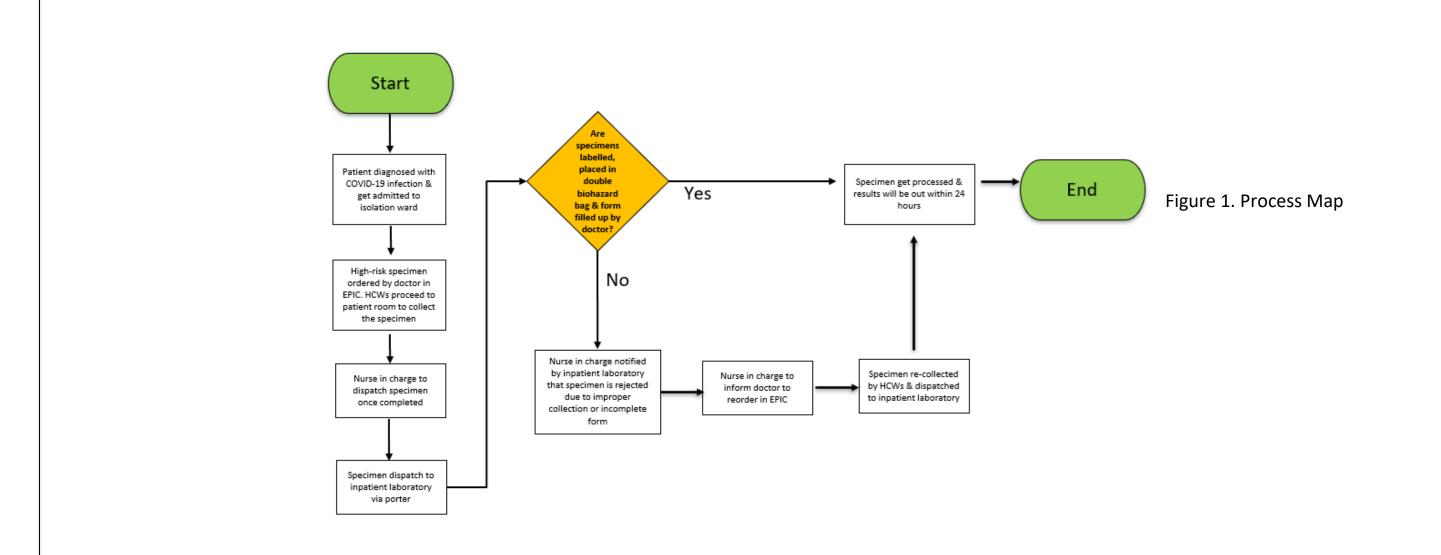
Outcome Measure

Total of 6 incidents related to high risk specimen collection in isolation ward from March to April 2020.



CASE OF NON-COMPLIANCE TO HIGH RISK

Analyse Problem



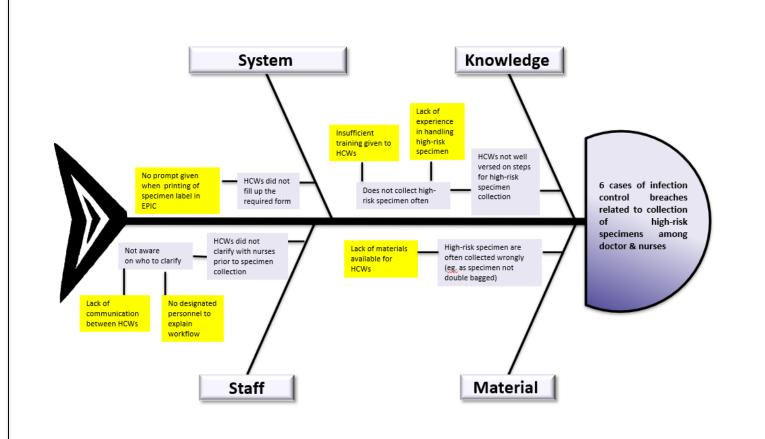


Figure 3. Pareto chart

Out of the 6 root causes that were identified using the fishbone diagram, 5 were voted to create the Pareto chart. By implementing the 80/20 rule, 4 root causes were selected to be the project priority.



☐ PRODUCTIVITY
☐ COST

Select Changes


Root Causes	Potential Solutions				
Healthcare workers (HCWs) lack of experience in handling high risk specimen	1.1 Verbal reminder to nurses during daily roll call 1.2 Involve infection control department/Ops to provide education to new doctors		Impact	1.1	
No designated personnel to explain the workflow	2.1 Delegate infection control liaison nurses (ICLOs) in the ward to provide explanation2.2 Delegate the staff nurse in charge of patient to explain the workflow to doctors2.3 Have a designated person to audit on the compliance rate	High	Do Last 3.2	2.1 Do First 2.2 2.1	
Lack of materials available for HCWs	 3.1 Create poster for specimen collection and transportation 3.2 Create video in handling of high-risk specimen with visual cues, voice prompt and subtitles 3.3 Involve infection control department to create advertisement in hospital intranet 3.4 Place the poster in MO room for destors 	Low	4.1 1.2 3.1 3.5 3.3 2.3 Never Do Do Next 3.4		
	3.4 Place the poster in MO room for doctors 3.5 Place the poster at all phlebotomy trolleys for nurses and doctors			Easy ementation	
No prompt advice given while printing specimen label in EPIC	4.1 Liaise with EPIC team to implement automatic trigger while printing specimen label		Figure 4. Prioritisation of potential solution		

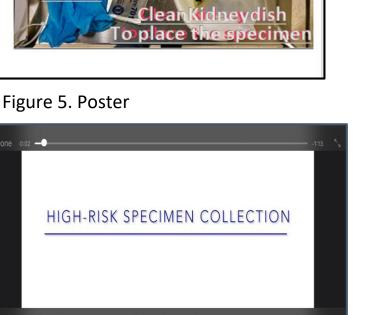
Test & Implement Changes

CYCLE	PLAN	DO	STUDY	ACT
Initiated on May 2020	 Assign designated staff to explain the workflow of high risk specimen collection 	 Briefing on the workflow following this order, starting from 1.ICLO, then 2.Staff nurse in charge, then 3.Doctors Remind staff on new workflow during roll call 	•Infection control was breached in some cases as some of the staffs were not familiar with the new	 To adopt the workflow, but add on more visual initiatives ICLOs to train all nurses to explain the workflow to new doctors and nurses in the ward
2 Initiated on June 2020	 To increase the awareness on proper handling of high risk specimen To remind HCWs to be compliant with the implemented workflow 	 Create poster with pictorial cue Print and place the posters at all phlebotomy trolleys and MO room Create video in handling of high-risk specimen with visual cues, voice prompt and subtitles 	 HCWs referred to the posters prior to specimen collection Upon reminder from staff nurse in charge, HCWs were then compliant to the workflow handling process prior to specimen collection 	

Outcome Measure

MB





CASE OF NON-COMPLIANCE TO HIGH RISK SPECIMEN WORKFLOW (MARCH – AUG 2020)

VALUE MEDIAN GOAL

2.5
2

1st cycle

implemented

 Implementation of cycle 1 started on week 10. One case was observed within the week and the second case was observed on week 12.

2nd cycle implemented

Implementation of cycle 2 started on week 14. No cases was observed.

1.2

Spread Changes, Learning Points

Spread changes:

Figure 6. Video on collection of high-risk

specimen

- 1. Engage infection control team to standardize, execute and educate proposed workflow in COVID ward settings. This ensures that all HCWs in the hospital are aligned on the proposed workflow to prevent future lapses.
- 2. To reinforce this workflow to all HCWs, communication department to be in involved in uploading workflow materials on intranet permanently and develop official posters to be placed in the wards, serving as visual reminders.
- 3. Audits can be carried out monthly by trained staff to monitor the compliance rates in ward setting.

Learning points:

- 1. For effective changes to be seen, multiple stakeholders has to be involved to exchange perspectives in producing a rounded solution. These stakeholders include doctors, nurses, infection control team and communication team.
- 2. A standardize workflow that is communicated to all HCWs can minimize the risk of infection control breaches as everyone is aligned to it.



Figure 2. Fishbone diagram

